



# S.E.A. AQUARIUM EDUCATOR RESOURCES

#### PRIMARY SCHOOL

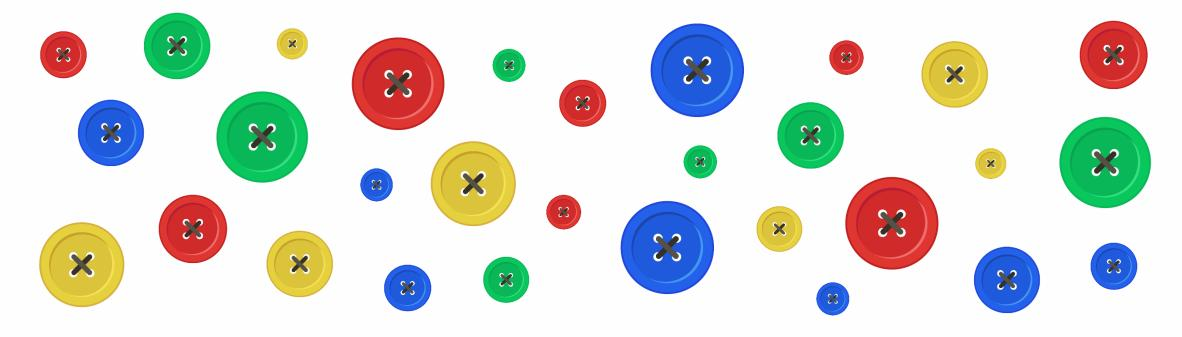
Introduction to Classification

### What is Classification?

- Grouping things into categories based on their similarities
- Labels of categories become descriptors for the members of the category



### Brainstorming

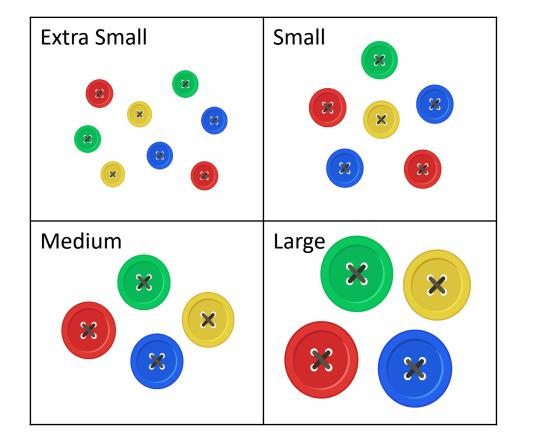


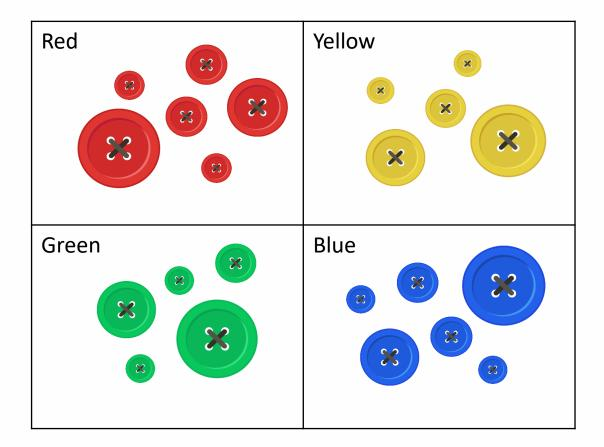
#### Classify the buttons into various categories



#### Sizes:









### How to Classify?

- > More than 1 way to classify things
- > Depending on information we want to know

## Let's Classify!

- $\succ$  Form a group of 4 -5 students
- > 8 animals will be shown on the next slide



- Within your group, observe and discuss how you would classify these animals based on their similarities
- > Do come up with as many classification ways as possible
- Record down your answers on the flipchart paper



### Let's Classify!





#### Manta Ray



Blue Tang



#### Hammerhead Shark



Stingray











Poison Arrow Frog













## Importance of Classification

- Makes life easier
- Allows us to better understand the relationships among things
- Allows us to study and share more information about living things



